

# 2012-13 School Quality Snapshot

# **Sycamore Canyon**

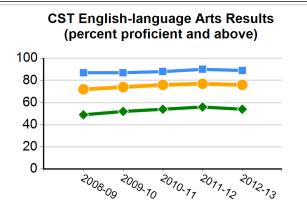
Conejo Valley Unified

4601 Via Rio, Newbury Park, CA 91320

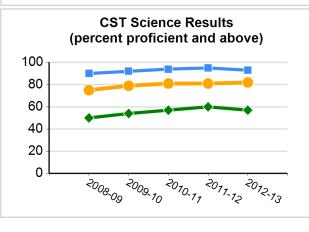
Grades Offered: K-8 Enrollment: 1.455 Charter: No

Title I Funded: No

CDS Code: 56-73759-6118582



	CST Mathematics Results (percent proficient and above)
100 <sub>T</sub>	
80	
60	
40	<b></b>
20	
οŢ	
	2008-09 2009-70 2070-77 2077-72 2072-73



California's Academic Performance Index (API)		
951		
0		
Yes		
Yes		
10		
5		

## **API Subgroup Performance - 2013 API Growth**

	Met Target	Growth	
African American or Black			
American Indian or Alaska Native			
Asian	Yes	5	
Filipino			
Hispanic or Latino			
Native Hawaiian or Pacific Islander			
White	Yes	-1	
Two or More Races			
English Learners			
Socioeconomically Disadvantaged			
Students with Disabilities			
Green = Student group met target			

Red = Student group did not meet target

Blue = Student group is not numerically significant

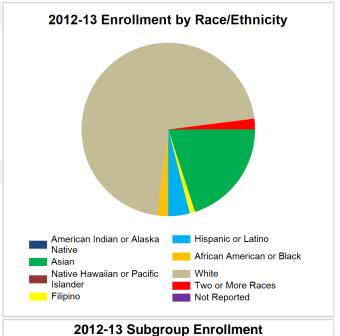
-- = Not enough students to report

#### **CHART LEGEND:**

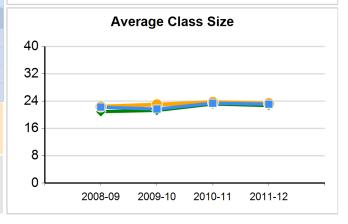


CST: CA Standards Test CDS: County-district-school

School and/or district information will not be displayed when data are not available or when data are representing fewer than 11 students.



#### **English Learners** 7% Socioeconomically Disadvantaged 2% Students with Disabilities 6%



# THINT OF COLUMN TO CALLED BY

# 2012-13 School Quality Snapshot

## **Sycamore Canyon**

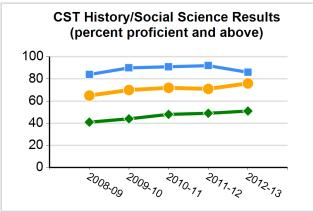
Conejo Valley Unified

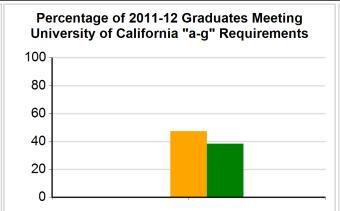
4601 Via Rio, Newbury Park, CA 91320

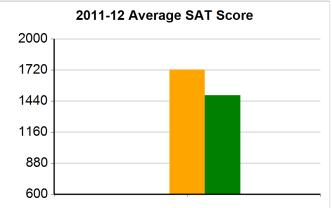
Grades Offered: K-8 Enrollment: 1,455 Charter: No

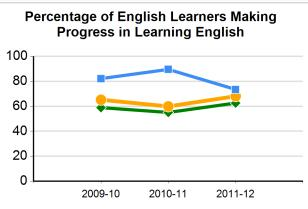
Title I Funded: No

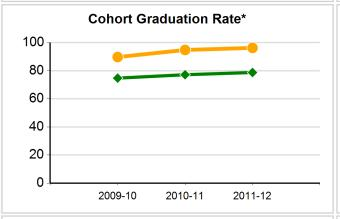
CDS Code: 56-73759-6118582

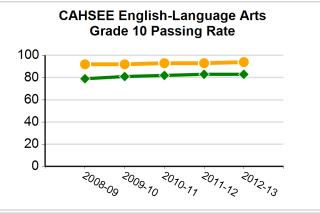


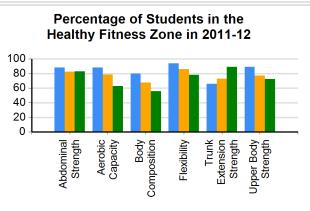


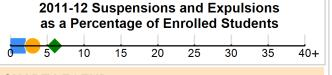










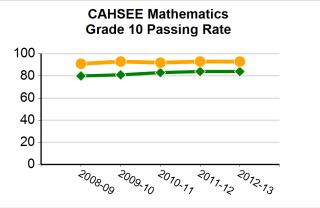




\* Only three years of data are available

**CAHSEE**: CA High School Exit Examination **CST**: CA Standards Test

School and/or district information will not be displayed when data are not available or when data are representing fewer than 11 students.



California Department of Education Report (v2.a) Generated: September 20, 2013 Tom Torlakson
State Superintendent of Public Instruction

Please visit the following Web page for more information: <a href="http://www.cde.ca.gov/snapshot/">http://www.cde.ca.gov/snapshot/</a>